#### Garden Play Equipment By :





# **Garden Play Equipments**

Keeping Computies Fit & Active

**Anupriya Ultratech** established in year 2000, set up by professionals working in the field of engineering and design. In addition to their spirit of enterprises and passion for movement to keep community fit & active.

**Anupriya Ultratech** is introducing "**NEXFIT**" **Garden Play Equipments** Best in Class Solutions for Children Outdoor Playground Equipment, Outdoor Fitness Gyms for the old and young alike and Safety Flooring.





#### KMPE-001 MULTI PURPOSE PLAY SYSTEM

Square Deck With Canopy	÷.	2 Nos.
FRP Plain Bridge	•	1 Nos.
FRP Wave Slide	1	2.1 M1Nos.
Roller Slide	•	2.1 M1Nos.
FRP Spiral Slide	1	2.1 M.
Two Seat Swing	1	1 Nos.
Step Ladder	1	2 Nos.
Character Railing	•	8 Nos.
Area	:	4.0M x 5.5M
Safe Play Area		6.0M x 6.5M
Platform Height	:	2.5 M.
Product Height	•	4.0 M. Approx



#### KMPE-002 MULTI PURPOSE PLAY SYSTEM

FRP Roller Slide	1	1.5 M 1 Nos.
FRP Wave Slide	1	1.5 M 1 Nos.
Circular Swing	1	1 Nos.
Step Ladder	8	2 Nos.
Area	8	2.5 M. x 3.75 M.
Safe Play Area	8	4.0 M. x 4.9 M.
Product Height	1	2.1 M. Approx





### KMPE-003 MULTI PURPOSE PLAY SYSTEM

FRP Roller Slide	:	1.5 M 1 Nos.
FRP Wave Slide	:	1.5 M 1 Nos.
Circular Swing	:	1 Nos.
Step Ladder	8	2 Nos.
Area	8	2.5 M. x 3.75 M.
Safe Play Area	8	4.0 M. x 4.9 M.
Product Height	8	2.1 M. Approx



KMP	E-004
MULTI PUR	POSE PLAY
SYS	TEM
FRP Wave Slide	: 1.0 M1 Nos.
Spiral Slide	: 1.5 M - 1 Nos.
Square Deck	: 1 Nos.
Square Deck With F	rog
Canopy	: 1 Nos.
Spiral Climber	: 1 Nos.
FRP Step Ladder	: 2 Nos.
Cross & Zero	: 1 Nos.
Flowers	: 2 Nos.
Slide Entry	: 2 Nos.
Area	: 3.5M x 4.3 M.
Safe Play Area	: 4.5 M x 6.3 M.
Product Height	: 4.0 M. Approx

Garden Play Equipment By :

J ANUPRIYA



### KMPE-005 MULTI PURPOSE PLAY SYSTEM

Square Deck With Canopy		2 Nos.
FRP Plain Bridge		1 Nos.
FRP Wave Slide	ł	2.1 M1Nos.
Roller Slide	ŝ.	2.1 M1Nos.
FRP Spiral Slide	i.	2.1 M.
Two Seat Swing	1	1 Nos.
Step Ladder	1	2 Nos.
Character Railing	ŝ,	8 Nos.
Area	ł	4.0M x 5.5M
Safe Play Area	i.	6.0M x 6.5M
Platform Height	ł	2.5 M.
Product Height	1	4.0 M. Approx





#### KMPE-006 MULTI PURPOSE PLAY SYSTEM

Plain Bridge		1 Nos.
		1.5 M-1 Nos.
RP Wave Slide		1.5 M- 1 Nos.
Economy Slide		1.5 M-1 Nos
RP Tube Tunnel		1 Nos.
Step Ladder		1 Nos.
Banister Slide		1 Nos.
Rainbow Ladder		1 Nos.
Square Deck with Canopy	:	3 Nos.
Single Seat Swing		1 Nos.
Area		6.5 M x 7.5 M
Safe Area		7.5 M x 8.5 M
Product Height		4.0M Approx









### KMPE-012 S TYPE BRIDGE LADDER

 Age Group
 :
 4-14 Yrs.

 Area
 :
 2.1 m x 3.8 M.

 Safe Play Area
 :
 3.1 M x 4.8 M.


 Product Height
 :
 2.1 M.


































KMPE-019FOUR SEATER M.G.R. (ANIMAL)Age Group: 3 -12 Yrs.Area: 0 1.9 M.Safe Play Area: 0 2.7 M.Product Height: 0.9 M.



KMPE-021STANDERD SEA-SAW (TWO SEATER)Age Group: 5 -12 Yrs.Safe Play Area: 1.25 M. X 2.6 M.Area: 4.5 M. X 2.6Product Height: 0.5 M.



KMPE-020 FOUR SEATER M. G. R. Age Group: 3 - 10 Yrs. Safe Play Area : 0 2.5 M Area : 0 1.5 M. Product Height : 0.8 M.



KMPE-022TWO SEATED SWEINGAge Group : 3 - 10 Yrs.Safe Play Area : 0 2.5 MArea : 0 1.5 M.Product Height : 0.8 M.





### KMPE-023 SPIRAL SLIDES

Age Group	: 4 - 14 Yrs.
Area	: 1.5 M x 2.5 M
Safe Play Area	: 2.5 M x 3.5 M
Platform Height	: 3.0 M / 2.1 M / 1.5 M
Slide	: FRP



### KMPE-024 MINI TUBE SLIDE

Age Group	:	4 - 8 Yrs.
Area	:	3.5 M x 4.0 M.
Safe Play Area	:	5.0 M x 5.0 M
Product Height	1	2.1 M
Platform height	1	1.5 M
Slide	÷	FRP

















## **KMPE-034**

GARDEN BENCH (ST	ANDERD)
------------------	---------

AREA	: 0.6 M X 1.8 m
CAPACITY	: 3 ADULTS
PRODUCT HEIGTH	: 0.9 M



#### DELUX BENCH (PERFORATED)

 AREA
 :
 0.8 M X 1.2 M.

 CAPACITY
 :
 3 ADULTS

 PRODUCT HEIGTH
 :
 1.0 M





## **KMPE-036**

SCHOOL BENCH (COLORFULL)


AREA CAPACITY PRODUCT HEIGTH


## **KMPE-037**

#### WHEEL BARROW

- Long Life & Durable
- Available in Various Sizes & Color
- Outer Support are made in heavy pipe Structure
- Easy Tilt to empty the dust bin
- Place or fixed in Garden, Office, Hospital & Public Places.
- Normal Dimension are
- Inner Dimension : W 2.3' x H 1.4' x D 1.4'
- Outer Dimension : W 2.3' x H 1.6' x D 1.9'







VOLCANO CLIMBER				
	: 4 -12 Yrs.	Safe Play Area		
Area	: 03.0 M.	Product Height	: 2.1 M.	

	Swings		
Age Grou	up: 3 - 10 Yrs.	Safe Play Area	: O 2.5 M
Area	: 0 1.5 M.	Product Height	: 0.8 M.







## **ANUPRIYA ULTRATECH**

- W-98 (A), Ambad MIDC, Near Xlo Point, Nashik 422 010.
- info@anupriyaultratech.com l rakesh.patil@anupriyaultratech.com ram.patil@anupriyaultratech.com l
- www.anupriyaultratech.com
- Sales & Marketing : 7666721502 / 7666721503 / 8149232321